# Waters<sup>™</sup>

#### アプリケーションノート

Determination of Pesticide and Mycotoxin Residues in Dried Cannabis Flower: LC-MS/MS and GC-MS/MS Methodology to Meet the Recommended AOAC Regulatory Requirements for US States and Canada

Kim Van Tran, Michael S. Young, Kari Lynn Organtini, Marian Twohig, Christopher J. Hudalla

日本ウォーターズ株式会社, ProVerde Laboratories

## Abstract

The methodology presented in this application note is used to determine pesticides and mycotoxin residues in cannabis flower currently regulated by any of the US states or Canada at the AOAC-recommended LOQ.

#### Benefits

- Sensitive method to meet US and Canada requirements for all regulated pesticides and mycotoxins
- Simple sample preparation and cleanup followed by rapid LC-MS/MS and APGC-MS/MS analysis using the same mass spectrometer

# Introduction

Although cannabis products are legal for medicinal or recreational use in many US states and in Canada,

there are currently no harmonized guidelines for pesticide and mycotoxin residue tolerances. Consequently, each state or nation with legalized cannabis has its own list of such contaminants with legal residue tolerance limits that may be quite different in each region. Moreover, AOAC has published Standard Method Performance Requirements (SPMRs) to describe the minimum recommended performance characteristics to be used to evaluate methods for determination of pesticides in cannabis.<sup>1</sup> AOAC has used the lowest tolerance level from any of the US states or Canada as the target action level for any proposed method with a recommended LOQ at 50% of the action level. These criteria are used for evaluation of validation study data for methods under consideration for AOAC Official Methods of Analysis; they also are commonly used as acceptance criteria for verification at user laboratories. The methodology presented in this application note is suitable, with a few exceptions, to determine pesticides and mycotoxins currently regulated by any of the US states or Canada at the AOAC-recommended LOQ. In their SMPR document, AOAC has also included twenty-nine pesticides that do not currently have a regulatory requirement in the US or in Canada. For these pesticides, the AOAC Cannabis working group has recommended an arbitrary target LOQ of 0.005 ppm (mg/kg).

Because it is convenient and efficient to determine mycotoxins and pesticides in one analysis from the same extract, sample preparation was developed with this approach in mind. Although most of the target pesticides and mycotoxins are amenable to LC-MS/MS analysis, many compounds have much lower detection limits using GC-MS/MS methods. Consequently, to obtain the low detection limits required, both types of chromatography were employed for this study. APGC (atmospheric pressure ionization for GC-MS) was chosen for the GC amenable compounds due to its greater specificity and selectivity compared with EI (electron ionization) mass spectrometry. Another significant benefit to this approach is that APGC-MS/MS can be performed on the same mass-spectrometer as LC-MS/MS.

### Experimental

#### Materials and reagents

#### Standard compounds

Pesticide standards (certified reference materials) were obtained from Chem Service Inc. (West Chester, PA) in the form of six prepared mixes for the Canada cannabis pesticide list (95 compounds). Additional individual pesticide standards were obtained from Accustandard (New Haven, CT), Sigma-Aldrich, Inc. (St. Louis, MO), and from Chem Service. Mycotoxin standards were obtained from Sigma-Aldrich.

#### Reagents

LC-MS grade solvents for sample extractions and LC mobile phases were obtained from Honeywell-Burdick

& Jackson(Muskegon, MI). Formic acid was from Sigma-Aldrich. Reagent water for LC-MS was prepared in house (Milli-Q). Acetone and hexanes (LC-MS grade) were obtained from Thermo Fisher Scientific (Waltham, MA).

#### Sample preparation

Cannabis samples were obtained from local sources (Massachusetts) and were prepared at ProVerde Laboratories (Milford, MA). 0.5 gm samples were weighed into 50 mL centrifuge tubes. 10 mL of acetonitrile was added along with two stainless steel grinding balls. The samples were then processed with a Geno/Grinder (SPEX, Metuchen, NJ) for three minutes at 1500 RPM. After centrifugation (five minutes at 3000 RCF), aliquots of each sample were taken for passthrough SPE cleanup prior to LC-MS or dispersive SPE (dSPE) cleanup prior to GC-MS.

#### Fortified (spiked) samples

A mixed spiking solution containing all analytes was prepared at a concentration of  $1 \mu g/mL$  in acetonitrile (prepared as needed and kept in freezer for 1 week maximum). Fortified samples (six replicates per level), were prepared at 0.010, 0.020, 0.050, and 0.100 ppm by spiking appropriate amounts of diluted mixed standard onto pre-weighed 0.5 gm cannabis samples. The fortified samples were then subjected to the extraction and cleanup procedures described in this section.

#### SPE cleanup for LC-MS samples with Oasis PRiME HLB (3 cc, 150 mg)

The Oasis PRiME HLB cartridge (p/n: 186008717) was positioned on a vacuum manifold; no conditioning or equilibration steps were employed. Remove 2.25 mL extract, add 0.25 mL water; A 0.75 mL portion of the sample extract was passed through the cartridge and discarded to waste. Then, after collection vessels were installed, a 1.75 mL portion of the extract was passed through the cartridge and collected for transfer to the LC-MS sample vial. To improve the chromatography for early eluting compounds, 100  $\mu$ L of methanol were added to 1.0 mL of cleaned extract prior to injection.

#### dSPE cleanup for GC-MS samples

900  $\mu$ L of 50:50 acetone/hexanes were transferred to a dSPE tube containing 150 mg MgSO<sub>4</sub>, 50 mg PSA, 50 mg C<sub>18</sub>, and 7.5 mg graphitized carbon black. 100  $\mu$ L of sample extract were then added to the tube and the capped tube was vortexed for ten seconds and shaken vigorously for one minute. After centrifugation (one minute at 9400 RCF), a portion of the extract was transferred to the GC-MS sample vial. Note that this protocol involves a 10:1 dilution of the initial acetonitrilebased sample extract.

#### Calibration

Matrix-matched calibration curves were prepared for each compound covering the range from 0.001 ppm to

2.00 ppm initial sample concentration (LC-MS) and 0.004 to 0.500 ppm initial sample concentration (GC-MS). For LC-MS/MS, the standards were prepared to account for an effective 20:1 dilution of the initial sample concentration (0.5 g sample extracted into 10 mL). For GC-MS/MS, the standards were prepared to account for an effective 200:1 dilution of the initial sample concentration (further 10:1 dilution of the initial sample extract). For each spiking level, four replicate equivalent matrix matched standards were prepared from blank matrix extracts and analyzed as continuing calibration standards.

#### Instrumentation and software

A Waters ACQUITY UPLC H-Class PLUS System coupled with a Waters Xevo TQ-XS Tandem Quadrupole Mass Spectrometer was used for the LC pesticides and mycotoxins (LC-MS/MS). An Agilent 7890A gas chromatograph coupled with a Waters Xevo TQ-XS Tandem Quadrupole Mass Spectrometer was used for the GC pesticides (APGC-MS/MS). MassLynx MS Software (v4.2) was used for data acquisition and processing.

The APGC compounds were determined using the proton transfer mode (water in source) except for chlordane, pentachloronitrobenzene, and endosulfan sulfate. The latter three compounds were determined in a separate injection using the charge transfer mode (dry source).

#### LC conditions

| Column:           | XBridge BEH C <sub>18</sub> XP (2.5 μm, 2.1 mm × 150 mm)<br>(p/n: 186006709) |
|-------------------|--|
| Flow rate:        | 0.400 mL/min   |
| Mobile phase A:   | 5 mM ammonium formate with 0.10% formic acid in water                        |
| Mobile phase B:   | Methanol   |
| Injection volume: | 10 µL  |
| Column temp.:     | 50 °C  |
| Weak wash:        | 50:50 Methanol:water   |
| Strong wash:      | Acetonitrile   |

| Time | %A | %B |
|------|----|----|
| 0    | 98 | 2  |
| 0.2  | 98 | 2  |
| 4.0  | 30 | 70 |
| 10.0 | 30 | 70 |
| 15.0 | 5  | 95 |
| 17.0 | 1  | 99 |
| 18.0 | 98 | 2  |
| 20.0 | 98 | 2  |

### LC-MS conditions

| Mode:                 | MRM, Positive and Negative Ion Electrospray<br>(ESI+/ESI-) |
|-----------------------|--|
| Capillary voltage:    | 3.0 kV (+), 2.5 kV (-)                                     |
| Source temp:          | 150 °C   |
| Desolvation temp.:    | 600 °C   |
| Desolvation gas flow: | 1000 L/hr  |
| Cone gas flow:        | 150 L/hr   |

| Collision gas flow:                        | 0.15 mL/min              |
|--|--------------------------|
| MRM transitions and associated conditions: | Summarized in Appendix A |

### GC conditions

| Column:           | Rxi-5MS (30 m $\times$ 0.25 mm $\times$ 0.25 $\mu m)$ |
|-------------------|---|
| Carrier gas:      | Helium @ 1 mL/min                                     |
| Injection volume: | 1 μL (2 μL for charge transfer compounds)             |
| Injector temp.:   | 260 °C  |
| Mode:             | Pulsed, splitless                                     |
| Pulse time:       | 1.0 min   |
| Pulse pressure:   | 35 psi  |
| Inlet liner:      | Single taper splitless with glass wool                |
| Interface temp.:  | 320 °C  |
| Temp. program:    | Initial temp.: 70 °C                                  |
|                   | Initial time: 1.0 min                                 |

| Rate<br>(°C/min) | Final temp<br>(°C) | Hold time<br>(min) | Total time<br>(min) |
|------------------|--------------------|--------------------|---------------------|
| 35               | 180                | 0.0                |                     |
| 10               | 200                | 0.0                |                     |
| 8                | 320                | 5.0                | 26.14               |

### **APGC-MS conditions**

MRM, Positive Ion Atmospheric Pressure

Mode:

|                      | Ionization (API+) Proton Transfer Mode (water in<br>source) for all compounds except Charge<br>Transfer Mode (dry source) for chlordane,<br>pentachloronitrobenzene, and endosulfan<br>sulfate |
|----------------------|--|
| Source temp.:        | 150 °C   |
| Transfer line temp.: | 320 °C   |
| Corona:              | 2.9 μΑ   |
| Auxiliary gas flow:  | 200 L/hr   |
| Cone gas flow:       | 200 L/hr   |
| Collision gas flow:  | 0.15 mL/min  |
| Solvent delay:       | 4 min  |
| MRM transitions:     | Summarized in Appendix B   |

# **Results and Discussion**

#### Sample Preparation

The Oasis PRIME HLB pass-through cleanup protocol removes about 50% of cannabinoids and over 95% of chlorophyll, fats, and phospholipids. The dispersive SPE approach used for the GC-MS analysis would remove 70% or more of cannabis resin with comparable performance for removal of the other substances. Yet, dSPE was not chosen for LC analysis. The dSPE cleanup relies on the anion-exchange behavior of PSA sorbent to remove acidic phospholipids and weakly acidic cannabinoids from the cannabis extract. However, daminozide and any other acidic compound of interest will also be removed from the extract. Therefore, the dSPE approach was not used for the LC compounds.

#### **Pesticides Analysis**

Figure 1 shows calibration curves and chromatograms obtained for two representative LC-MS/MS compounds, spirodiclofen and etoxazole, at the 0.010 ppm spiking level. Figure 2 shows typical calibration curves and chromatograms obtained for two representative APGC-MS/MS compounds, azoxystrobin, and fensulfothion at the 0.010 ppm spiking level.

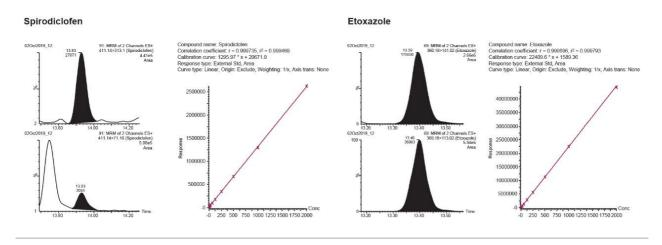


Figure 1. Typical chromatograms (two MRM transitions) and calibration curve obtained for representative LC-MS/MS compounds at the 0.010 ppm spiking level.

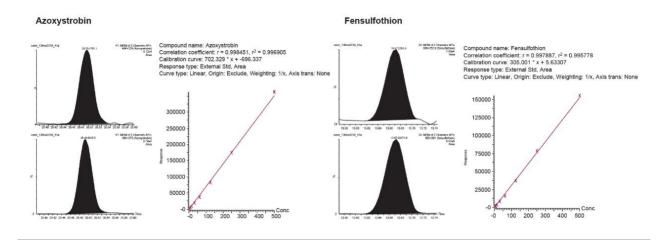


Figure 2. Typical chromatograms (two MRM transitions) and calibration curve obtained for representative APGC-MS/MS compounds at the 0.010 ppm spiking level.

Resmethrin and thiophanate methyl did not show acceptable recovery. In both cases, significant degradation occurred in the initial extracts prior to any cleanup steps. A follow-up experiment indicated that thiophanate methyl was nearly quantitatively transformed to carbendazim and can be determined with high recovery as that degradant. The resmethrin degradant has not yet been identified.

#### Mycotoxin Analysis

Figure 3 shows typical calibration curves and chromatograms obtained for aflatoxin B2 determined by LC-MS/MS at the 0.010 ppm spiking level.

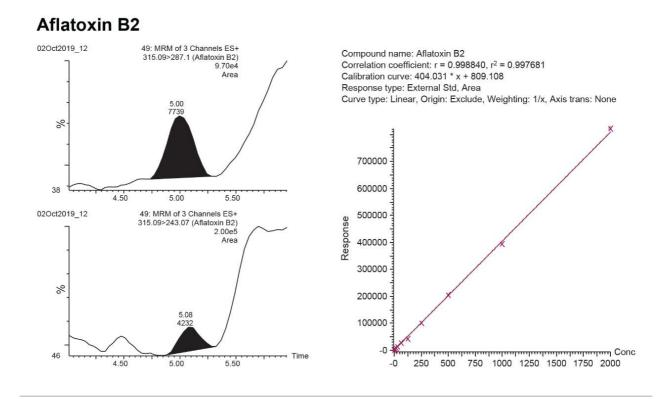


Figure 3. Typical chromatogram (two MRM transitions) and calibration curve obtained for Aflatoxin B2 at the 0.010 ppm spiking level.

Recovery results for pesticides and mycotoxins are presented in Table 1 (LC-MS/MS compounds) and Table 2 (APGC-MS/MS compounds). Recovery for each compound was calculated from data obtained from six replicate samples spiked at four different fortification levels. The observed method LOQ was estimated based on the signal/noise ratio from the lowest spiked recovery samples showing acceptable method performance. Of the one hundred five pesticides listed in the AOAC SMPR, twenty-nine do not currently have a regulatory imposed action limit from any US state or Canada. For these pesticides, AOAC recommends an LOQ of 0.005 ppm.

Table 1

| Pesticides   | RT    |  | %Reco                    | Lowest action              | Method               |       |                      |
|--|-------|--|--------------------------|----------------------------|----------------------|-------|----------------------|
|  |       | 0.01.000   | (% RS                    |                            | 0.100                | level | LOQ                  |
| Abamectin B1a  | 15.31 | 0.01 ppm<br>100 (11)   | 0.02 ppm<br>90(7)        | 0.05 ppm<br>87(11)         | 0.100 ppm<br>89(4)   | 0.050 | 0.010                |
| Abamectin B1b  | 14.87 | 74 (11)  | 89(8)                    | 78(4)                      | 91(4)                | 0.050 | 0.010                |
| Acephate   | 2.93  | 76(10)   | 98(7)                    | 83(6)                      | 96(4)                | 0.100 | 0.010                |
| Acequinocyl  | 17.05 | 94(7)  | 90(8)                    | 90(5)                      | 87(2)                | 0.100 | 0.010                |
| Acetamiprid  | 4.39  | 93(18)   | 82(8)                    | 75(13)                     | 91(18)               | 0.100 | 0.010                |
| Aflatoxin B1   | 5.11  | 70(11)   | 90(16)                   | 72(6)                      | 70(4)                | N/A   | 0.010                |
| Aflatoxin B2   | 4.99  | 91(10)   | 85(17)                   | 89(16)                     | 89(9)                | N/A   | 0.010                |
| Aflatoxin G1   | 4.99  |  | 10.0                     |                            |                      | N/A   |                      |
|  |       | 88(17)   | 84(6)                    | 82(17)                     | 87(6)                |       | 0.010                |
| Aflatoxin G2<br>Aldicarb   | 4.65  | 89(18)   | 78(16)                   | 70(13)                     | 90(5)                | N/A   | 0.010                |
| and the second | 4.9   | 106(7)   | 88(16)                   | 89(17)                     | 95(16)               | 0.100 | 0.010                |
| Allethrin  | 11.54 | LOQ  | 95(9)                    | 86(7)                      | 93(4)                | 0.100 | 0.020                |
| Azadirachtin   | 5.43  | LOQ  | LOQ                      | LOQ                        | 108(17)              | 0.100 | ≥0.100               |
| Bifenazate   | 6.64  | 85(17)   | 97(19)                   | 89(3)                      | 87(11)               | 0.010 | 0.004                |
| Boscalid   | 6.25  | LOQ  | 94(20)                   | 81(16)                     | 93(9)                | 0.100 | 0.020                |
| Buprofenzin  | 10.87 | 74(6)  | 94(4)                    | 76(3)                      | 90(6)                | 0.100 | 0.010                |
| Carbaryl   | 5.39  | 113(9)   | 90(4)                    | 63(12)                     | 102(10)              | 0.200 | 0.010                |
| Carbofuran   | 5.35  | 88(4)  | 85(9)                    | 98(11)                     | 95(10)               | 0.100 | 0.010                |
| Chlorantraniliprole  | 5.89  | LOQ  | LOQ                      | 76(20)                     | 87(12)               | 0.200 | 0.050                |
| Chlormequat chloride   | 1.05  | 94(14)   | 102(11)                  | 83(6)                      | 107(6)               | N/A   | 0.004                |
| Clofentezine   | 8.18  | 77(19)   | 69(21)                   | 84(7)                      | 92(10)               | 0.100 | 0.010                |
| Clothianidin   | 4.11  | 69(10)   | 110 (6)                  | 113(12)                    | 81(14)               | N/A   | 0.004                |
| Cyantraniliprole   | 5.47  | 74(15)   | 102(16)                  | 101(12)                    | 86(7)                | N/A   | 0.010                |
| Cypermethrin   | 14.49 | 86(19)   | 95(12)                   | 85(4)                      | 95(4)                | 0.05  | 0.010                |
| Cyprodinil   | 7.3   | 67(10)   | 67(9)                    | 63(13)                     | 66(6)                | N/A   | 0.010                |
| Daminozide   | 1.17  | 85(5)  | 100(6)                   | 93(11)                     | 101(3)               | 0.05  | 0.010                |
| Dimethomorph   | 6.4   | 111(14)  | 104(12)                  | 76(7)                      | 96(10)               | 2.0   | 0.010                |
| Dinotefuran  | 3.18  | 82(8)  | 100(5)                   | 84(3)                      | 95(4)                | N/A   | 0.010                |
| Dodemorph  | 5.86  | 67(7)  | 85(10)                   | 68(9)                      | 72(4)                | N/A   | 0.010                |
| Ethephon <sup>1</sup>  | ND    | ND   | ND                       | ND                         | ND                   | N/A   | N/A                  |
| Ethoprop(hos)  | 6.99  | 95(20)   | 95(18)                   | 95(11)                     | 92(6)                | 0.100 | 0.010                |
| Etofenprox   | 15.59 | 65(5)  | 75(5)                    | 68(3)                      | 74(4)                | 0.100 | 0.010                |
| Etoxazole  | 13.4  | 77(6)  | 94(6)                    | 80(4)                      | 89(5)                | 0.01  | 0.010                |
| Fenhexamid   | 6.77  | LOQ  | 104(15)                  | 91(15)                     | 94(14)               | 0.100 | 0.020                |
| Fenpyroximate  | 13.82 | 71(5)  | 88(3)                    | 76(4)                      | 87(4)                | 0.100 | 0.010                |
| Flonicamid   | 3.7   | 71(11)   | 85(6)                    | 78(7)                      | 88(9)                | 0.100 | 0.010                |
| Fluopyram  | 6.67  | and the second |                          | 82(2)                      | 89(13)               | N/A   | 0.010                |
|  |       | 77(19)   | 111(12)                  | la constanta               |                      | 1     |                      |
| Hexythiazox  | 12.41 | 69(5)  | 87(12)                   | 82(4)                      | 83(12)               | 0.100 | 0.010                |
| Imazalil   | 5.61  | 73(5)  | 98(15)                   | 93(7)                      | 77(5)                | 0.01  | 0.010                |
| Imidacloprid   | 4.07  | 112(9)   | 92(18)                   | 47(15)                     | 105(18)              | 0.01  | 0.010                |
| Iprodione  | 7.13  | LOQ  | LOQ                      | LOQ                        | 99(16)               | N/A   | ≥0.100               |
| Malathion  | 6.34  | 70(7)  | 96(10)                   | 96(13)                     | 102(5)               | 0.05  | 0.01                 |
| Methiocarb   | 6.2   | LOQ)   | 104(8)                   | 82(16)                     | 90(19)               | 0.100 | 0.020                |
| Methomyl   | 3.64  | 80(13)   | 103(9)                   | 92(5)                      | 99(4)                | 0.400 | 0.010                |
| Myclobutanil   | 6.55  | LOQ  | 65(12)                   | 91(15)                     | 92(3)                | 0.01  | 0.02                 |
| Naled  | 5.89  | 118(14)  | 88(7)                    | 62(9)                      | 93(21)               | 0.1   | 0.010                |
| Novaron  | 10.19 | 71(13)   | 85(14)                   | 89(10)                     | 102(10)              | N/A   | 0.004                |
| Orchatoxin A   | 6.4   | 99(17)   | 110(16)                  | 77(7)                      | 98(14)               | N/A   | 0.010                |
| Oxamyl   | 3.48  | 79(6)  | 96(5)                    | 92(5)                      | 96(4)                | 0.5   | 0.010                |
| Paclobutrazol  | 6.37  | LOQ  | 89(16)                   | 76(14)                     | 103(8)               | 0.05  | 0.010                |
| Phosmet Oxon   | 4.91  | 75(13)   | 82(7)                    | 103(18)                    | 94(13)               | 0.2   | 0.010                |
| Piperonylbutoxide  | 11.28 | 79(9)  | 98(5)                    | 86(4)                      | 96(5)                | 1.000 | 0.010                |
| Pirimicarb   | 5.35  | 62(18)   | 75(12)                   | 68(13)                     | 69(3)                | N/A   | 0.010                |
| Prallethrin  | 9.09  | 79(5)  | 90(6)                    | 87(6)                      | 92(4)                | 0.100 | 0.010                |
| Propiconazole  | 7.96  | 100(16)  | 116(6)                   | 101(9)                     | 92(5)                | 0.100 | 0.010                |
| Propoxur   | 5.26  | 106(7)   | 128(19)                  | 99(13)                     | 96(7)                | 0.100 | 0.010                |
| Pyraclostrobin   | 7.98  | 93(13)   | 115(4)                   | 85(16)                     | 102(11)              | N/A   | 0.004                |
| Pyrethrin I  | 13.81 | 84(14)   | 91(7)                    | 77(3)                      | 91(7)                | 0.500 | 0.03                 |
| Pyrethrin II   | 9.19  | 94(19)   | 92(13)                   | 82(5)                      | 93(5)                | 0.500 | 0.010                |
| Pyridaben  | 14.59 | 72(7)  | 83(5)                    | 70(3)                      | 85(5)                | 0.100 | 0.010                |
| Spinetoram   | 9.6   | 60(6)  | 66(6)                    | 64(4)                      | 63(4)                | 0.100 | 0.010                |
| Spinetoram L   | 11.66 | LOQ  | 61(4)                    | 60(4)                      | 60(5)                | 0.100 | 0.020                |
| Spinosad A   | 8.1   | LOQ  | 86(8)                    | 60(2)                      | 69(6)                | 0.06  | 0.020                |
| Spinosad D   | 9.38  | 61(5)  | 71(5)                    | 67(5)                      | 64(5)                | 0.06  | 0.010                |
| Spirodiclofen  | 13.94 | 89(2)  | 92(4)                    | 80(3)                      | 95(4)                | N/A   | 0.004                |
| Spiromesifen   | 13.28 | 78(7)  | 99(3)                    | 82(3)                      | 92(4)                | 0.01  | 0.004                |
| Spirotetramat  | 6.71  | 10/20102 ( Store 10)   | and the second bioseries | 17 (P) (P) (P) (P) (P) (P) | All Contractions and | 0.01  | 0.004                |
|  |       | 63(10)   | 102(18)                  | 71(10)                     | 109(4)               |       | in the second second |
| Spiroxamine  | 6.07  | 73(8)  | 90(3)                    | 77(12)                     | 98(14)               | 0.100 | 0.010                |
| Tebuconazole   | 7.59  | 109(18)  | 81(18)                   | 82(13)                     | 83(10)               | 0.01  | 0.004                |
| Tebufenozide   | 7.2   | LOQ  | 73(10)                   | 88(9)                      | 98(9)                | N/A   | 0.020                |
| Teflubenzuron  | 11.29 | LOQ  | 106(20)                  | 80(17)                     | 97(6)                | N/A   | 0.020                |
| Thiacloprid  | 4.61  | 73(13)   | 83(7)                    | 106(10)                    | 105(6)               | 0.100 | 0.010                |
| Thiamethoxam   | 3.72  | 79(10)   | 97(4)                    | 88(2)                      | 94(8)                | 0.050 | 0.010                |

NA No current regulatory imposed action level; AOAC Cannabis Working Group recommends LOQ of 0.005 ppm for these compounds.

<sup>1</sup> Ethephon, a highly polar pesticide is not efficiently extracted by this method.

<sup>2</sup> Compound shows significant degradation (primarily to carbendazim) in extracts within a few hours.

#### Table 2

| Pesticides                      | RT %Recovery |          |          | Lowest action | Method  |       |       |
|---------------------------------|--------------|----------|----------|---------------|---------|-------|-------|
|                                 |              |          | (% RS    |               |         | level | LOQ   |
| a construction of the last      |              | 0.01 ppm | 0.02 ppm | 0.05 ppm      | 0.1 ppm | ppm   | ppm   |
| Ancymidol                       | 13.05        | LOQ      | 69(20)   | 89(17)        | 85(13)  | 0.100 | 0.020 |
| Azoxystrobin                    | 20.49        | 104(19)  | 73(13)   | 80(10)        | 94(6)   | 0.020 | 0.003 |
| Benzovindiflupyr                | 19.21        | 105(16)  | 94(14)   | 97(11)        | 94(5)   | 0.100 | 0.007 |
| Bifenthrin                      | 15.15        | 93(9)    | 71(8)    | 90(11)        | 103(5)  | 0.010 | 0.004 |
| Captan                          | 11.57        | LOQ      | 83(8)    | 95(12)        | 90(10)  | 0.050 | 0.018 |
| Chlordane                       | 11.30        | LOQ      | 82(5)    | 90(7)         | 97(7)   | 0.100 | 0.015 |
| Chlorfenapyr                    | 12.80        | 91(20)   | 83(9)    | 99(7)         | 99(12)  | 0.100 | 0.002 |
| Chlorpyrifos                    | 10.47        | LOQ      | 82(19)   | 89(12)        | 89(4)   | 0.100 | 0.015 |
| Coumaphos                       | 17.48        | LOQ      | 109(12)  | 84(18)        | 98(11)  | 0.100 | 0.015 |
| Cyfluthrin                      | 17.39        | 97(14)   | 102(5)   | 95(6)         | 98(5)   | 0.01  | 0.010 |
| Deltamethrin <sup>1</sup>       | 20.32        | LOQ      | 60(13)   | 98(11)        | 93(6)   | NA    | 0.015 |
| Diazinon                        | 8.69         | LOQ      | 84(7)    | 94(10)        | 95(8)   | 0.100 | 0.020 |
| Dichlorvos                      | 5.18         | 117(12)  | 82(9)    | 99(6)         | 100(3)  | 0.100 | 0.005 |
| Dimethoate                      | 8.30         | 92(13)   | 79(8)    | 92(4)         | 95(5)   | 0.100 | 0.003 |
| Endosulfan sulfate <sup>3</sup> | 13.56        | LOQ      | 76(7)    | 89(7)         | 97(7)   | NA    | 0.015 |
| Endosulfan I                    | 12.20        | 105(15)  | 81(8)    | 91(7)         | 95(5)   | NA    | 0.010 |
| Endosulfan II                   | 13.40        | 94(9)    | 77(17)   | 99(7)         | 103(5)  | NA    | 0.008 |
| Etridazole                      | 6.37         | 100(14)  | 74(7)    | 100(7)        | 96(2)   | NA    | 0.003 |
| Fenoxycarb                      | 15.27        | LOQ      | 86(16)   | 92(9)         | 89(6)   | 0.100 | 0.015 |
| Fensulfothion                   | 13.23        | 88(17)   | 75(14)   | 85(11)        | 106(6)  | NA    | 0.005 |
| Fenthion                        | 10.54        | 72(12)   | 72(12)   | 78(10)        | 86(5)   | NA    | 0.005 |
| Fenvalerate                     | 19.44        | 95(16)   | 108(9)   | 97(12)        | 97(7)   | NA    | 0.008 |
| Fipronil                        | 11.12        | 101(17)  | 78(8)    | 82(10)        | 93(13)  | 0.100 | 0.005 |
| Fludioxinil                     | 11.05        | 104(11)  | 80(13)   | 86(16)        | 82(19)  | 0.020 | 0.010 |
| Flurprimidol                    | 9.52         | 76(15)   | 74(8)    | 87(10)        | 96(7)   | NA    | 0.008 |
| Kinoprene                       | 10.41        | LOQ      | 91(12)   | 85(14)        | 93(16)  | NA    | 0.015 |
| Kresoxim-methyl                 | 12.59        | LOQ      | 73(8)    | 106(7)        | 86(7)   | 0.100 | 0.020 |
| Metalaxyl                       | 9.85         | 110(18)  | 81(18)   | 82(5)         | 98(9)   | 0.200 | 0.005 |
| Methoprene                      | 11.52        | LOQ      | LOQ      | 89(10)        | 93(12)  | NA    | 0.025 |
| Methyl Parathion                | 9.74         | 94(12)   | 78(8)    | 81(14)        | 89(14)  | 0.100 | 0.002 |
| Mevinphos                       | 6.11         | 95(11)   | 83(10)   | 98(5)         | 96(5)   | 0.100 | 0.008 |
| MGK-264                         | 10.93        | LOQ      | 99(14)   | 89(20)        | 89(4)   | 0.200 | 0.015 |
| Permethrin                      | 17.45        | 80(6)    | 81(11)   | 98(7)         | 99(2)   | 0.040 | 0.010 |
| Phenothrin                      | 15.83        | 99(19)   | 102(16)  | 96(6)         | 92(14)  | NA    | 0.005 |
| Phosmet                         | 15.21        | 93(15)   | 81(11)   | 84(9)         | 95(10)  | 0.020 | 0.005 |
| Resmethrin <sup>2</sup>         | 14.60        | -        | -        |               | -       | NA    | 0.015 |
| Pentachloro                     | 1100         |          |          |               |         |       | 0.010 |
| nitrobenzene <sup>3</sup>       | 8.33         | 87(18)   | 70(5)    | 88(7)         | 90(5)   | 0.200 | 0.004 |
| Tetrachlorvinphos <sup>1</sup>  | 11.85        | LOQ      | 94(7)    | 91(16)        | 109(26) | 0.020 | 0.020 |
| Tetramethrin                    | 15.39        | LOQ      | 38(21)   | 108(6)        | 99(7)   | NA    | 0.030 |
| THPI (Captan)                   | 6.61         | 93(16)   | 81(10)   | 76(19)        | 76(8)   | 0.050 | 0.005 |

#### LOQ Result below method LOQ.

NA No current regulatory imposed action level; AOAC Cannabis Working Group recommends LOQ of 0.005 ppm for these compounds.

<sup>1</sup> Compound shows significant degradation in extracts within a few days.

<sup>2</sup> Compound shows significant degradation in extracts within a few hours; compound was detected but recovery could not be calculated.

<sup>3</sup> Results obtained using charge transfer mode.

### Conclusion

Simple extraction and cleanup protocols followed by LC-MS/MS and APGC-MS/MS analysis provide rapid, sensitive, and robust workflows for determination of pesticides and mycotoxins in challenging cannabis matrix.

Method detection limits meet or exceed AOAC SMPR requirements for all pesticides with regulatory imposed action levels in any US State or Canada.

The multiresidue analysis of 105 pesticides plus mycotoxins can be accomplished using the same mass spectrometer (Xevo TQ-XS) for both UPLC and APGC analyses.

# References

1. Standard Method Performance Requirements (SMPRs) for Quantitation of Cannabinoids in Plant Materials of Hemp (Low THC Varieties Cannabis sp.). *AOAC SMPR* 2019.003. Appendix Table A

| Pesticides           | Quan trace              | 1º trace                |  |
|----------------------|-------------------------|-------------------------|--|
| Pesticides           | cone (V) collision (eV) | cone (V) collision (eV) |  |
| Abamectin B1a        | 890.8 > 305.3 (24,26)   | 890.8 > 567.6 (24,14)   |  |
| Abamectin B1b        | 876.51 > 291.2 (45,26)  | 876.51 > 553.32 (45,14) |  |
| Acephate             | 184.02 > 142.99 (20,6)  | 184.02 > 94.99 (20,21)  |  |
| Acequinocyl          | 343.23 > 188.9 (35,20)  | 343.23 > 115.05 (35,40) |  |
| Acetamiprid          | 223.08 > 126.01 (35,20) | 223.08 > 90.03 (35,31)  |  |
| Aflatoxin B1         | 313.07 > 241.05 (60,35) | 313.07 > 213.06 (60,43) |  |
| Aflatoxin B2         | 315.09 > 287.1 (65,28)  | 315.09 > 243.07 (65,35) |  |
| Aflatoxin G1         | 329.07 > 311 (55,21)    | 329.07 > 243.07 (55,25) |  |
| Aflatoxin G2         | 331.08 > 189.06 (60,40) | 331.08 > 245.08 (60,28) |  |
| Aldicarb             | 116 > 89.1 (30,11)      | 116 > 70.1 (30,11)      |  |
| Allethrin            | 303.03 > 134.94 (20,10) | 303.03 > 90.95(20,40)   |  |
| Azadirachtin         | 703.6 > 585.47 (10,15)  | 703.6 > 567.45 (10,15)  |  |
| Bifenazate           | 301.16 > 153.07 (28,28) | 301.16 > 170.1 (28,22)  |  |
| Boscalid             | 343.04 > 307.06 (25,18) | 343.04 > 272.09 (25,29  |  |
| Buprofenzin          | 306.1 > 201 (30,12)     | 306.1 > 115.9 (30,16)   |  |
| Carbaryl             | 202.09 > 145.07 (21,11) | 202.09 > 127.05 (21,25) |  |
| Carboluran           | 222.11 > 165.1 (30,10)  | 222.11 > 123 (30,20)    |  |
| Chlorantraniliprole  | 481.98 > 283.92 (43,18) | 481.98 > 450.94 (43,15) |  |
| Chlormequat chloride | 124.2 > 58.8 (25,10)    | 122.1 > 59.07 (25,10)   |  |
| Clofentezine         | 303.02 > 138.01 (20,15) | 303.02 > 102.03 (20,30) |  |
| Clothianidin         | 250 > 169 (30,10)       | 250 > 132 (30,15)       |  |
| Cyantraniliprole     | 475 > 286 (50,13)       | 473.1 > 283.9 (50,18)   |  |
| Cypermethrin         | 433.11 > 191(30,14)     | 435.11 > 193 (30,14)    |  |
| Cyprodinil           | 226 > 93 (30,35)        | 226 > 108 (30,25)       |  |
| Daminozide           | 161.09 > 143.08 (24,8)  | 161.09 > 61.08 (24,10)  |  |
| Dimethomorph         | 388.13 > 301.06 (45,19) | 388.13 > 165.06 (45,30) |  |
| Dinotefuran          | 203 > 129 (30,10)       | 203 > 113 (30,10)       |  |
| Dodemorph            | 282.1 > 116 (40,21)     | 282.1>98 (40,28)        |  |
| Ethephon             | 145 > 80.79 (35,15)     | 143.05 > 79 (35,15)     |  |
| Ethoprop(hos)        | 243.06 > 130.94 (33,19) | 243.06 > 96.95 (33,27)  |  |
| Etofonprox           | 394.24 > 177.13 (26,14) | 394.24 > 107.05 (26,38) |  |
| Etoxazole            | 360.18 > 141.02 (55,30) | 360.18 > 113.02(55,55)  |  |
| Fenhexamid           | 302.07 > 97.1 (55,23)   | 302.07 > 55.05 (55,33)  |  |
| Fenoxycarb           | 302.14 > 88.04 (35,20)  | 302.14 > 116.07 (35,10) |  |
| Fenpyroximate        | 422.21 > 366.15 (42,13) | 422.21 > 138.07 (42,33) |  |
| Flonicamid           | 230.05 > 203.04 (50,16) | 230.05 > 148.04 (50,25  |  |
| Fluopyram            | 397 > 208.1(30,35)      | 397 > 173.2 (30,41)     |  |
| Hexythiazox          | 353.11 > 228.02 (42,15) | 353.11 > 168.06 (42,25) |  |
| Imazalil             | 297.06 > 158.98 (25,20) | 297.06 > 69.05(25,20)   |  |
| Imidacloprid         | 256.06 > 84.06 (35,15)  | 256.06 > 175.1 (35,20)  |  |
| Iprodione            | 332 > 246.9 (35,15)     | 330 > 245(35,15)        |  |
| Malathion            | 331.04 > 99.01(12,15)   | 331.04 > 127.04 (12,11) |  |
| Methiocarb           | 226.09 > 169.07(25,10)  | 226.09 > 77 (25,45)     |  |
| Methomyl             | 163.05 > 88.02(20,8)    | 163.05 > 106.03 (20,8)  |  |
| Myclobutanil         | 289.12 > 125.02 (30,38) | 289.12 > 70.04 (30,20)  |  |
| Madad                | 201 . 107 (20 17)       | 201-100(00.07)          |  |

©2019 Waters Corporation. All Rights Reserved.