Waters™

Application Note

The Impact of Focused Gradients on the Purification Process

Ronan Cleary, Paul Lefebvre

Waters Corporation

Abstract

This application note uses the Waters AutoPurification system with automation and special software to focus on a specific portion of an analytical gradient to improve LC performance and fraction quality.

Benefits

- · Focused gradients successfully improve chromatographic resolution, throughput, and fraction quality.
- The cost associated with impure fractions passing through the purification process can be substantial. It is imperative that optimal separation is achieved the first time.
- · Automating the process will decrease the per sample cost by increasing efficiency.

Introduction

The primary goal of a purification laboratory is to efficiently isolate compounds, while maintaining purity and recovery. A successful purification meets both quantity and quality needs that equal to exceed the requirements of the next stage of the process.

Successful compound isolation may require the operator to optimize gradient parameters to improve the efficiency of the separation. This may be referred to as a focused, narrow, or shallow gradient. Focused gradients allow for optimal target separation from closely eluting impurities, thus improving the purity of the resulting fraction.

Fractions of insufficient purity can give ambiguous results in bioactivity screening or can be difficult to interpret in structural characterization. Fractions that do not meet minimum purity requirements may have to be reprocessed, which will decrease overall laboratory efficiency and subsequently increase costs.



Figure 1. The mass-directed AutoPurification system.

Experimental

A standard solution of pharmaceutical-like compounds was prepared to simulate the conditions under which many purification systems operate.

LC conditions

LC system: Waters AutoPurification system

Column: Waters XBridge Prep OBD C_{18} 5 μ m, 19 \times 50 mm

XBridge C_{18} , 5 μ m, 4.6 x 50 mm

Column temp.: Ambient

Injection volume: Preparative, 1000 μ L; Analytical, 25 μ L

Mobile phase A: 0.05% Formic acid in acetonitrile

Mobile phase B: 0.05% Formic acid in water

Flow rate: 20 mL/min

Gradient: 5 to 95% B over 10 min

MS conditions

MS system: Waters 3100 Mass Detector

Ionization mode: Positive

Switching time: 0.05 sec

Capillary voltage: 3 Kv

Cone voltage: 60 V

Desolvation temp.: 350 °C

Desolvation gas: 500 °C

Source temp.: 300 °C

Acquisition range: 150 to 700 amu

Acquisition rate: 5000 amu/sec

Results and Discussion

Screening samples before purification is usually carried out on either the analytical part of the purification system or on a separate LC. Analytical screening helps to determine if compound purification is required. Samples that do not have sufficient amounts of the compound of interest may not proceed for purification.¹

The retention time of the compound can be used to indicate the approximate composition of the mobile phase conditions that are required to elute the compound off the analytical column.² This composition can be used to determine what the preparative gradient conditions should be used to improve the separation.

The chromatogram in Figure 2 shows that the compound of interest, peak 1, is co-eluting with another compound, peak 2. Therefore this gradient, if scaled up to prep, would not provide sufficient separation to provide a pure fraction.

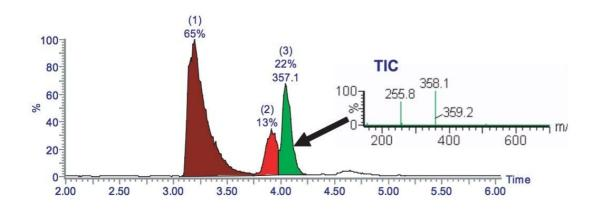


Figure 2. Analytical analysis of the sample shows that the compound of interest, mass 357, is coeluting with another compound of mass 254, as shown in the total ion chromatogram (TIC).

A shallow gradient can be used to improve upon the chromatographic resolution (Figure 3), which was achieved using the generic gradient. The pure fraction can be collected.

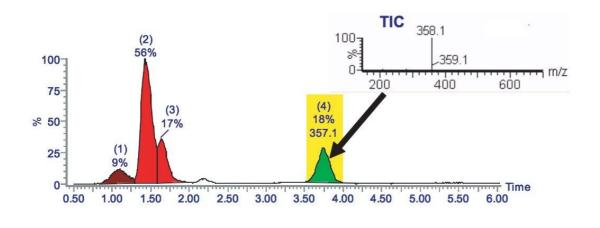


Figure 3. The fraction collected is displayed by the yellow box around the peak of interest. The spectrum illustrates that the peak collected is pure.

In a high throughput environment, it would not be efficient to manually create specific gradients for each sample to be purified. Automation of the process can be achieved with the use of AutoPurify, the application available within the FractionLynx Application Manager for MassLynx software. The software is capable of selecting one of six gradients, each of which focuses on a different portion of the generic analytical gradient.

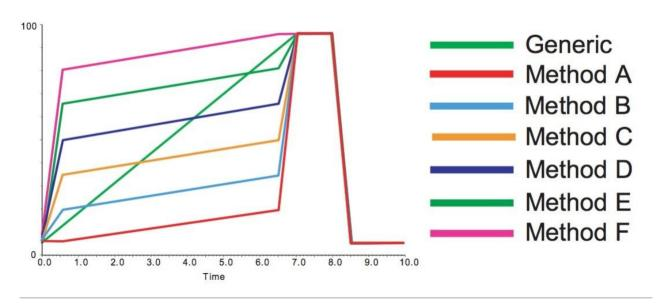


Figure 4. Multiple focused gradients enable the software to determine the best gradient for any compound eluting over the course of the analytical screening run.

If the resolution is adequate in the analytical separation, even shorter focused preparative gradients can be used to isolate the compound of interest.

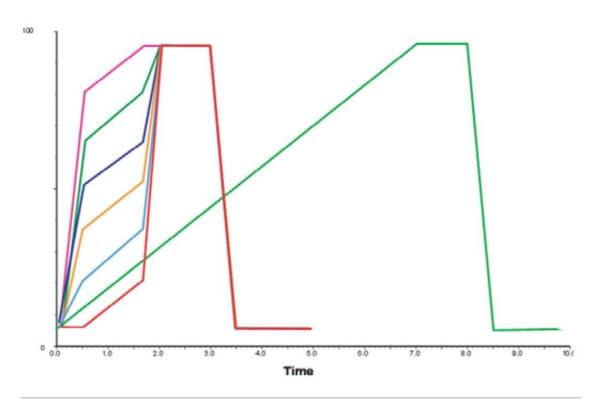


Figure 5. Shorter focused gradients can be used to increase throughput, with minimal resolution loss.

In the example in Figure 6, we can compare the isolation of the compound using either a long generic gradient or a short narrow gradient.

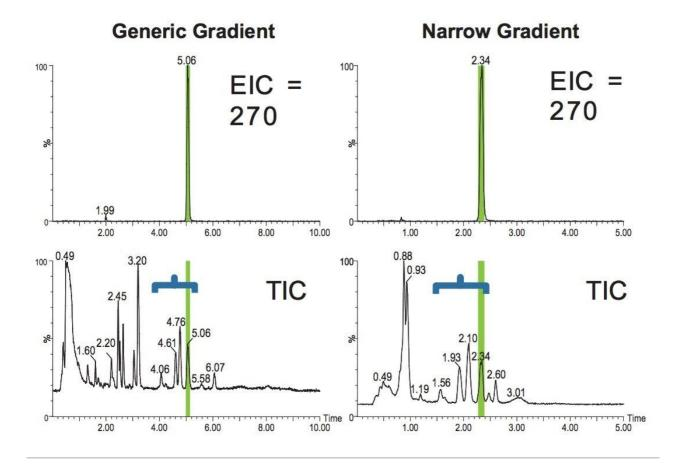


Figure 6. A comparison of the 10-minute generic and the 5-minute narrow purification. The blue bracket corresponds to the focused area of the gradient, where the resolution is maintained.

The result shows that the resolution is maintained over the focused section of the gradient (the blue bracket). Note that there is a loss in resolution, as expected, in the area of the gradient outside of the blue bracket.

Conclusion

- · Focused gradients successfully improve chromatographic resolution, throughput, and fraction quality.
- The cost associated with impure fractions passing through the purification process can be substantial. It is imperative that optimal separation is achieved the first time.
- · Automating the process will decrease the per sample cost by increasing efficiency.

References

- 1. Cleary R, Lefebvre P. Purification Workflow Management, Waters Application Note. 2006; 720001466EN.
- 2. Jablonski J, Wheat T. Optimized Chromatography for Mass Directed Purification of Peptides, Waters Application Note. 2004; 720000920EN.

Featured Products

AutoPurification System https://www.waters.com/10007147

MassLynx MS Software https://www.waters.com/513662

FractionLynx https://www.waters.com/513795

720002284, June 2007

©2019 Waters Corporation. All Rights Reserved.